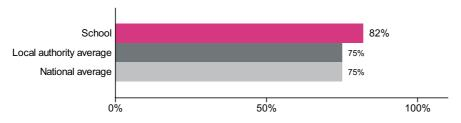
Blue Gate Fields Infants' School (URN: 100915) Key stage 1

This is provisional data for 2018/19. CLA data is not currently available, therefore we are not currently publishing breakdowns of data such as disadvantaged which appeared previously. This information will be included in a later release.

Percentage achieving the expected standard or higher in reading

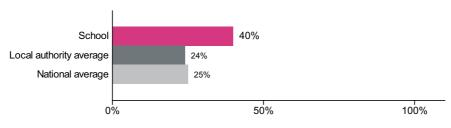
Number of pupils = 87



Percentage achieving the expected standard or higher in reading

Percentage achieving greater depth in reading

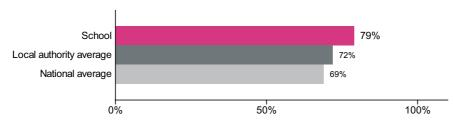
Number of pupils = 87



Percentage achieving greater depth in reading

Percentage achieving the expected standard or higher in writing

Number of pupils = 87



Percentage achieving the expected standard or higher in writing

Percentage achieving greater depth in writing

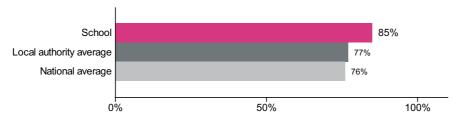
Number of pupils = 87



Percentage achieving greater depth in writing

Percentage achieving the expected standard or higher in maths

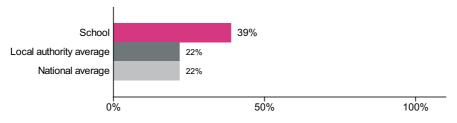
Number of pupils = 87



Percentage achieving the expected standard or higher in maths

Percentage achieving greater depth in maths

Number of pupils = 87



Percentage achieving greater depth in maths